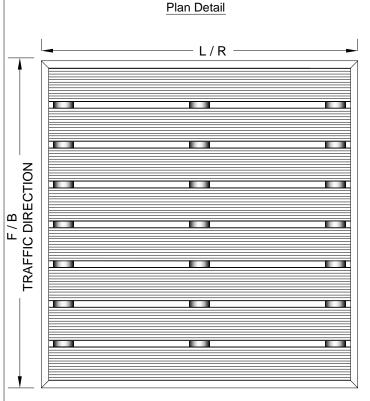
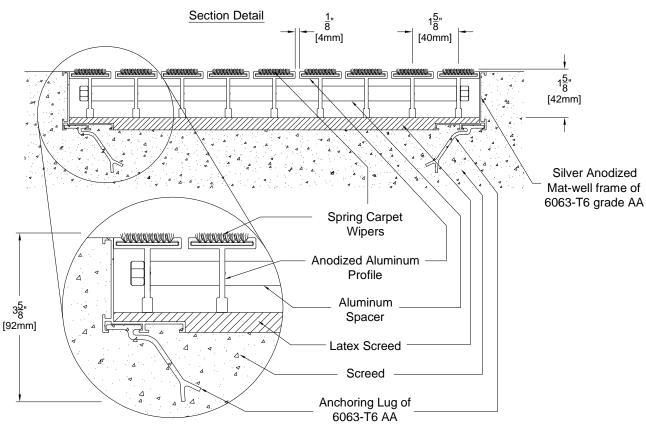
LEVEL BASE FRAME INSTALLATION





DETAIL NOTES:

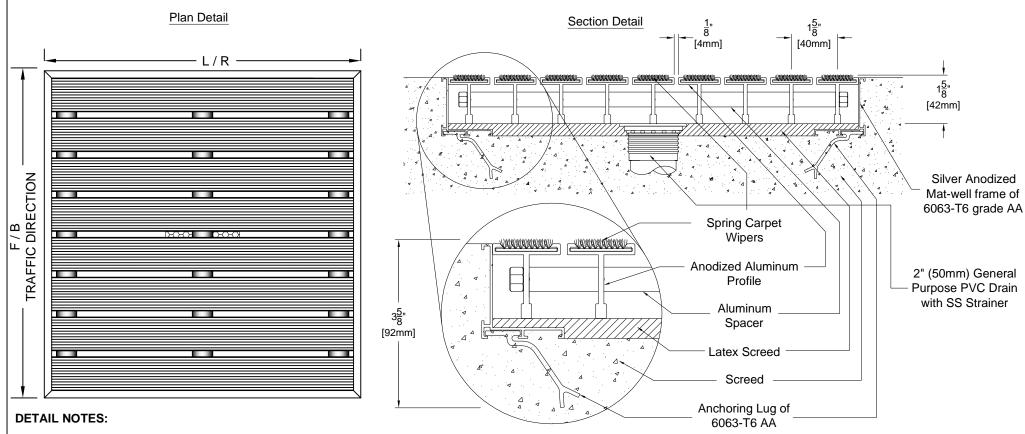
- 1 Mat Wipers must run perpendicular to traffic direction.
- 2 Wipers are available in Black colour only. Other colours available on special request.
- 3 Mat-Well frames available upon request.
- 4 Installation to be completed in accordance with manufacturer's specifications.
- 5 All Dimensions are considered true and reflect manufacturer's specifications.

- 6 Do not scale drawing.
- 7 Maximum single grid size not to exceed 9.84'(3000mm)left to right X 2'(610mm) front to back.
- 8 Weight 32 lbs per Square Meter.
- 9 Max load 1500 lbs per sq. ft.
- 10 All surfaces in contact with masonry are to receive a coat of Zinc Chromate Premier.
- 11 Bigger grids be created on site by interconnecting small mats.

PROJECT:		DRAWN BY : SJ
CONSULTANT:	MATTING CODE :	CHECKED BY :
INTERIOR DESIGN:	OFFER NO:	SCALE : NTS



LEVEL BASE FRAME WITH DRAIN INSTALLATION

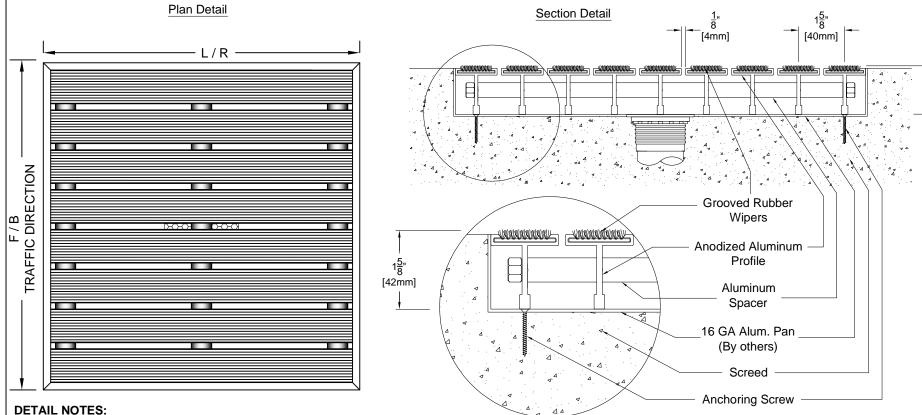


- 1 Mat Wipers must run perpendicular to traffic direction.
- 2 Wipers are available in Black colour only. Other colours available on special request.
- 3 Mat-Well frames available upon request.
- 4 Installation to be completed in accordance with manufacturer's specifications.
- 5 All Dimensions are considered true and reflect manufacturer's specifications.

- 6 Do not scale drawing.
- 7 Maximum single grid size not to exceed 9.84'(3000mm)left to right X 2'(610mm) front to back.
- 8 Weight 32 lbs per Square Meter.
- 9 Max load 1500 lbs per sq. ft.
- 10 All surfaces in contact with masonry are to receive a coat of Zinc Chromate Premier.
- 11 Bigger grids be created on site by interconnecting small mats.

PROJECT:		DRAWN BY : SJ	o PROSPEC
CONSULTANT:	MATTING CODE :	CHECKED BY :	SPECIALTIES
INTERIOR DESIGN:	OFFER NO:	SCALE : NTS	3601 HIGHWAY 7, SUITE 400 MARKHAM ON L3R 0M3, CANADA

LEVEL BASE FRAME WITH DRAIN AND PAN INSTALLATION



- 1 Mat Wipers must run perpendicular to traffic direction.
- 2 Wipers are available in Black colour only. Other colours available on special request.
- 3 Mat-Well frames available upon request.
- 4 Installation to be completed in accordance with manufacturer's specifications.
- 5 All Dimensions are considered true and reflect manufacturer's specifications.

- 6 Do not scale drawing.
- 7 Maximum single grid size not to exceed 9.84'(3000mm)left to right X 2'(610mm) front to back.
- 8 Weight 32 lbs per Square Meter.
- 9 Max load 1500 lbs per sq. ft.
- 10 All surfaces in contact with masonry are to receive a coat of Zinc Chromate Premier.

[42mm]

11 - Bigger grids be created on site by interconnecting small mats.

PROJECT:		LS : YE NWAND	© PROSPEC
CONSULTANT:	MATTING CODE :	CHECKED BY :	SPECIALTIES
INTERIOR DESIGN:	OFFER NO:	SCALE : NTS	3601 HIGHWAY 7, SUITE 400 MARKHAM ON L3R 0M3, CANADA